

With our vertical ladders, you can create permanent access that is also safer, even at great heights. Designed and manufactured in Germany, our vertical ladders impress with their high quality in every detail. For your daily safety. True to our claim: HARD WORK MADE EASY.

- Support when measuring the vertical ladder
- Comprehensive consultation
- Joint on-site visit

MADE FOR PEOPLE WHO GET THINGS DONE.

VERTICAL LADDER OVERVIEW

The vertical ladder needs to be selected according to which standard?

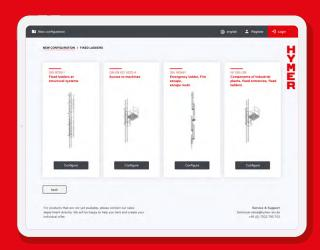
	الما		
Norm	DIN 18799-1 DIN 18799-3	DIN 14094-1	DIN EN ISO 14122-4
Application	As maintenance ladder for a building	As emergency ladder, fire escape or escape route	As access to machines and machinery (also in buildings as part of a production facility)
Max. permissible total access height (S)	unlimited	unlimited	unlimited
Safety cage required from total access height (S)	S > 3,000 mm	S > 3,000 mm	S > 3,000 mm
Distance from the ground to the start of safety cage	2,200 – 3,000 mm	2,200 – 3,000 mm	2,200 – 3,000 mm
Max. length of ladder section	10,000 mm	6,000 mm for S > 10,000 mm 10,000 mm for S ≤ 10,000 mm	6,000 mm for S > 10,000 mm 10,000 mm for S ≤ 10,000 mm
Max. distance between resting platforms / offset platforms	10,000 mm	6,000 mm	6,000 mm
Special features	exit with barrier and guardrail required	lockable access not permitted	exit with barrier and guardrail required
Alternative fall arrest (fall arrest rail)	possible	not possible	possible

HYMER ONLINE – THE VERTICAL LADDER CONFIGURATOR

Easily configure your product now.

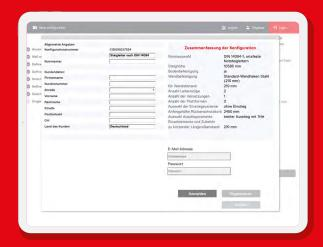
Our configurator allows you to put together customised vertical ladder systems quickly and easily. All information provided will be checked to ensure compliance with standards. This means you can rest assured that your project will meet all requirements set out by the applicable standard.

01 Select product.



Four standard-compliant vertical ladder types are available: for structural systems, machines, escape routes and industrial systems.

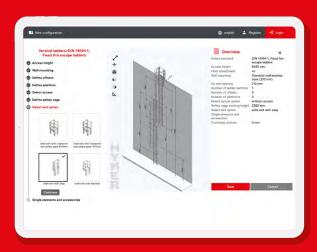
03 Display detailed quote.



The configuration can be saved and retrieved at a later time. With just one click, a quote is created for instant viewing and you can easily place your order online.

Your way to receiving 3D data (.stp format) is simple – just indicate us your CID-configuration number – and shortly afterwards you can continue with the integration in your planning program.

02 Configure product features.



User-friendly configuration in just a few steps:
Enterthe access height (suitable back protection is displayed automatically), specify the platform, select the entry form, specify the exit variant and then select the individual elements/accessories.

04 Have the vertical ladder delivered.

Your order will be processed immediately and your new vertical ladder solution will be delivered swiftly.

Configure your own vertical ladder now!



ALUMINIUM OR STEEL FIXED LADDER: WHICH MATERIAL IS THE RIGHT CHOICE?

The choice between aluminium or steel for your fixed ladder depends on various factors. Our services include comprehensive consultation to find out which material offers the best benefits for your specific needs. Don't hesitate to get in contact!

Here are the most important facts at a glance:

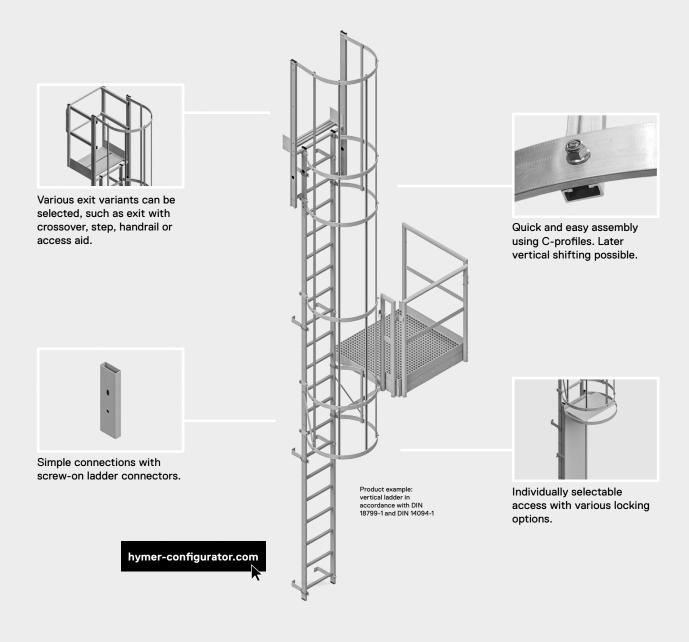
P	\rightleftharpoons
Aluminium	Galvanised steel
Our aluminium fixed ladders impress with their durability and low weight. This weight advantage enables easy and fast on-site installation. Conversions or modifications at a later date are easy as no complex treatment of the material is required after cutting individual components to length.	Steel fixed ladders are characterised by their robustness and extreme stability. They withstand higher temperatures than fixed aluminium ladders. On-site installation is usually done with a crane.
3185/3385 3287/3387	3196/3396 3298/3398
448 mm	520 mm
The compact design of the fixed ladder allows it to be installed even in tight spaces where a fixed ladder would otherwise not fit.	The generous dimensions of the ladder ensure particularly comfortable ascent and descent.
724 mm	724 mm
ribbed profile	perforated rung
possible	possible
possible	possible
	Our aluminium fixed ladders impress with their durability and low weight. This weight advantage enables easy and fast on-site installation. Conversions or modifications at a later date are easy as no complex treatment of the material is required after cutting individual components to length. 3185/3385 3287/3387 448 mm The compact design of the fixed ladder allows it to be installed even in tight spaces where a fixed ladder would otherwise not fit. 724 mm ribbed profile possible

VERTICAL LADDERS

Compliant quality and maximum safety delivered as quickly as possible.

For structural systems, machinery and industrial systems, as an escape route or fixed access: Our vertical ladder systems provide 100% compliance with standards and certified quality assurance. High availability and optimised ordering processes mean we deliver quickly and reliably.

Assembly instructions: hymer-access.com
→ service
→ downloads



DIN

18799-1

DIN

18799-3

DIN

14094-1

ISO

14122-4

NECESSARY INFORMATION

Facade structure/cross-sections

Example 1: direct mounting on the facade

Wall thickness (Z)

Type of facade (concrete, solid brick, perforated brick, wood, trapezoidal sheet metal, sandwich panels, etc.)

Example 2: Installation on curtain wall

Wall thickness of the load-bearing wall (Z)

Type of load-bearing wall (concrete, solid brick, perforated brick, wood, trapezoidal sheet metal, sandwich panels, etc.)

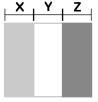
Thickness of insulation layer (Y)

Type of insulation layer (mineral fibre, insulation panels, layer of air)

Curtain wall thickness (X)

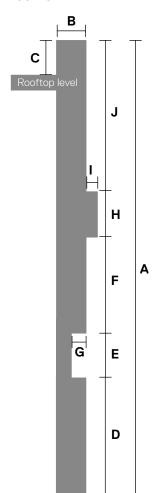
Type of curtain wall (solid brick, perforated brick, wood, trapezoidal sheet metal, sandwich panels, etc.)

Z



Facade features

This information is important for using the appropriate wall brackets.

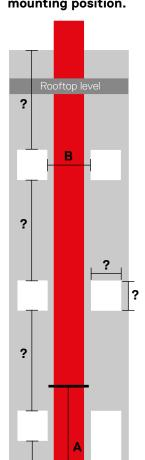


- A Vertical climbing height (floor to top of access height)
- **B** Fascia width (omitted if roof level is at the same height)
- **C** Height difference (upper edge of access height to upper edge of roof level)
- **D** Vertical height to first offset In the event of further offsets, always use the respective intermediate dimensions specify (E | F | G | H | I | J).

Important: Indication whether offset is inwards or outwards.

I Other dimensions Dimensions are also required for components such as gutters, etc.

This information is important for the correct mounting position.



?

Example sketch of a single-section vertical ladder

Vertical access height approx. 8.20 m

For access heights above 10 m, the vertical ladder should be installed using several staggered sections.

- **A** Desired dimension of lower edge of safety cage (2,200 to 3,000 mm)
- **B** Minimum width 800 mm (Please note: exterior lighting, cable ducts, etc.) For escape ladders, please specify the position of the exit platforms.

DIN 18799-1 / DIN 18799-3 (ACCESORIES)

LADDER FOR MAINTENANCE OF A BUILDING

- The top rung must be at the exit level.
- From an access height of 10,000 mm, the ladder must be installed with offset. The maximum length of a ladder section must not exceed 10,000 mm.
- The offsets are to be positioned at equal intervals, but can also be planned at different heights using the online configurator.
- Distance of the rung-leading-edge of the ladder must be at least 200 mm, but may be reduced to 150 mm in the event of obstacles (e.g. pipes).
- When using access protection (individual fall protection), the use of the vertical ladder system must only be carried out by experienced persons.



If offsets are not possible for structural reasons, the ladder may also have a single-section longer than 10,000 mm. In this case, the offset must be replaced with a resting platform.

Exit:

- The gap between the vertical ladder and the exit level must not exceed 75 mm. For a standard wall distance between ladder and building of 210 mm, this 75 mm gap is provided by using an exit step.
- Unsecured exit areas must be equipped with a lateral guardrail or a railing on both sides towards the roof area.

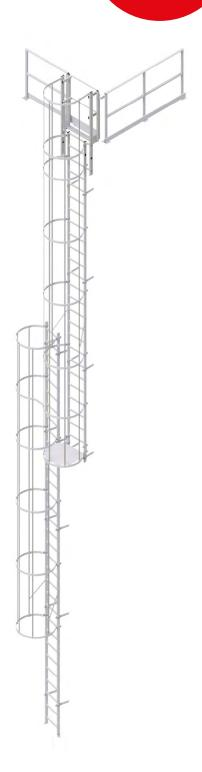
Fastening:

- The standard wall mounting has a gap of 210 mm from the stile axis to the building.
- The distance between the individual fastening points must not exceed 2,000 mm. They should preferably be attached directly below the rungs.

Safety cage:

- Distance from the lowest safety cage clamp to the floor: 2,200 mm to 3,000 mm.
- Safety cage required from a height of 3,000 mm.

Continuous fall protection on request



DIN 14094-1ESCAPE LADDER / FIRE ESCAPE / ESCAPE ROUTE

- From an access height of 10,000 mm, the ladder must be installed with offset. The max. length of a ladder section must not exceed 6.000 mm.
- The top rung must be at the exit level.
 The offsets are to be positioned at equal intervals, but can also be planned at different heights using the online configurator.
- The distance from the rung-leading-edge to the wall must be at least 150 mm.

Exit:

The gap between the vertical ladder and the exit level must not exceed 75 mm. For a standard wall distance between ladder and building of 210 mm, this gap is provided by using an exit step.

Fastening:

- The standard wall mounting has a gap of 210 mm from the stile axis to the building.
- The distance between the individual fastening points must not exceed 2,000 mm. They should preferably be attached directly below the rungs.

Safety cage:

- Distance from the lowest safety cage clamp to the floor: 2,200 mm to 3,000 mm.
- Safety cage required from a height of 3,000 mm.



EN ISO 14122-4 MAINTENANCE LADDER FOR MACHINE SYSTEMS

- The topmost rung must end at the level of the exit area.
- From an access height of 10,000 mm, the ladder must be installed with offset. The maximum length of a ladder section must not exceed 6,000 mm.
- The offsets are to be positioned at equal intervals, but can also be planned at different heights on request or by using the online configurator.
- Distance of the rung-leading-edge of the ladder must be at least 200 mm, but may be reduced to 150 mm in the event of obstacles (e.g. pipes).

Exit:

- According to EN ISO 14122-4, the exit point must meet the highest safety requirements. The exit must be secured with a self-closing safety gate. The gap between ladder and building must not exceed 75 mm.
 For a standard wall distance between ladder and building of 210 mm, this 75 mm gap is provided by using an exit step.
- The exit stile must be connected to a guardrail which is 1,500 mm long on both sides of the exit surface.
- Our supplied guardrail can also be dispensed with if there is an option of connecting to a guardrail provided by the customer.

Fastening:

- The standard wall mounting has a gap of 210 mm from the stile axis to the building.
- The distance between the individual fastening points must not exceed 2,000 mm. They should preferably be attached below the rungs.

Safety cage:

- Distance from the lowest safety cage clamp to the floor: 2,200 mm to 3,000 mm.
- Safety cage required from a height of 3,000 mm.





INDIVIDUAL ELEMENTS FOR ALUMINIUM VERTICAL LADDERS

- 12 Individual elements Ladder sections and accessories
- 13 Individual elements Wall mountings
- 14 Individual elements Accesses
- 16 Individual elements Exits
- 17 Individual elements Accessories for exits
- 18 Individual elements Safety cage
- 20 Individual elements Intermediate platforms
- 21 Individual elements Platforms

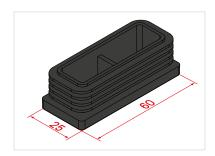
INDIVIDUAL ELEMENTS - LADDER SECTIONS AND ACCESSORIES



Ladder section

- Stiles and non-slip rungs made of high quality extruded profiles.
- Torsion-resistant due to the flanged stile-rung connection.

Material	alu	alu	alu	
Number of rungs	2 4		5	
Length (approx. mm)	560	1,120	1,400	
Rung size (approx.mm)	30×30	30×30	30×30	
Stile size (approx. mm)	60×24	60×24	60×24	
Rung distance (approx. mm)	280	280	280	
Outer width (approx. mm)	448	448	448	
Inner width (approx. mm)	400	400	400	
Order no.	20000905 20000906		20000908	
Material	alu	alu	alu	
Number of rungs	alu	10	13	
Length (approx. mm)	1,960	2,800 3,640		
Rung size (approx. mm)	30×30	30×30 30×30		
Stile size (approx. mm)	60×24	60×24 60×24		
Rung distance (approx. mm)	280	280 280		
Outer width (approx. mm)	448	448	448	
Inner width (approx. mm)	400	400	400	
Order no.	20000904	20000907	20000909	



Ribbed plug

- For covering the ends of stiles.
- Made of polyethylene (PE).

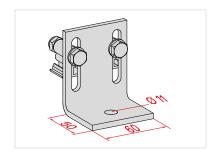
Length (approx. mm)	60
Width (approx. mm)	25
Material	plastic
Order no.	0077059



Ladder connectors set

For connecting two ladder sections.

Quantity	2 pieces
Material	alu
Length (approx. mm)	202
Width (approx. mm)	57
Depth (approx. mm)	21
Order no.	20001022

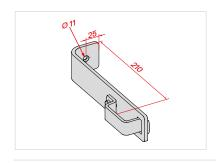


Floor bracket

- For fastening ladder parts on the floor.
- Including fastening material for ladder assembly. Without screws for ground attachment.

Material	alu	alu
Туре	rigid	adjustable
Adjustment range (approx. mm)	_	40
Order no.	0051566	0053451

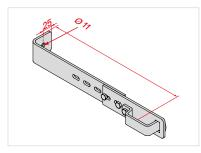
INDIVIDUAL ELEMENTS - WALL MOUNTINGS



Standard wall hook

- For fastening ladder parts on the wall.
- Without screws for wall attachment.

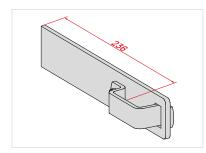
Material	alu/steel	steel
Size (approx. mm)	210	210
For stile size (approx. mm)	60×24	60×24
Order no.	0050139	0051568



Adjustable wall hook

- For fastening ladder parts on the wall.
- Without screws for wall attachment.

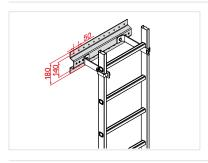
Material	steel
Adjustment range (approx. mm)	172–300
For stile size (approx. mm)	60×24
Order no.	0051572



Straight wall mounting

 For fastening of ladder sections by welding.

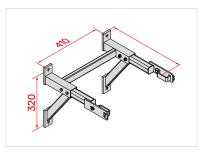
Material	alu	steel
For stile size (approx. mm)	60×24	60×24
Size (approx.mm)	236	236
Order no.	0050141	0051569



Facing plate

- For mounting wall hooks to sheet metal facades.
- Facing plate with rubber seal strip incl. screws and nuts for mounting wall hooks on the facade panels. Without screws for fastening on façades (must be done on site).

Material	alu
Order no.	0055096



Adjustable wall bracket

- For fastening ladder parts on the wall.
- Without screws for wall attachment.

Material	alu	alu	alu	alu
Adjustment range (approx. mm)	300–400	350-500	500-650	650-800
For stile size (approx. mm)	60×24	60×24	60×24	60×24
Order no.	0055021	0053320	0053321	0053322



Clamp

- For securing the ladder parts on safety cage clamps or wall brackets.
- Including screw and nut.

Material	steel
Order no.	0053946

Note: The distance between the individual fastening points must not exceed 2,000 mm. The fasteners should preferably be attached below the rung (max. 1,960 mm).

INDIVIDUAL ELEMENTS - ACCESSES

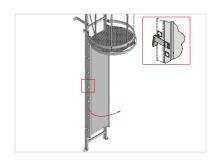


Access barrier, lockable

- Secures vertical ladders against use by unauthorised persons.
- Hinge connection possible on both sides.
- Including padlock.

Material	alu
Length (approx. mm)	1,900
Order no.	0051637

DIN 18799-1



Access barrier with cover, lockable

- Secures vertical ladders against use by unauthorised persons.
- Hinge connection right.
- Including padlock.

Material	alu	
Length (approx. mm)	1,900	
Order no.	0051764	

DIN 18799-1



Access barrier with cover, lockable

- Secures vertical ladders against use by unauthorised persons.
- Simple unlocking system. When descending, the door opens by pressing a pedal.
- Including cylinder mortise lock and three keys.
- Legal warranty.

Material	galvanised steel	galvanised steel
Hinge connection	right	left
Order no.	0055593	0055594

DIN ISO 18799-1 14122-4



Access barrier

- Secures vertical ladders against use by unauthorised persons.
- Swivelling ladder section with platform.
- Hinge connection right.
- Including padlock.

alu
0054770

DIN 18799-1

INDIVIDUAL ELEMENTS - ACCESSES



Access, retractable with rope operation

- Ladder section can be released with the aid of a rope-pull from top and bottom.
- For climbing heights from 4.80 m.
- The corresponding section of the safety cage (height 1,730 mm) is included.
- Max. access height 2,800 mm.

	alu	
ation from	top and bottom 3,660/4,780	
nded (approx. mm)		
	0055592	
ISO		
	ation from	



Emergency ladder

- Access protection with automatic release when stepping on the top rung.
- For climbing heights from 4.80 m.
- The corresponding section of the safety cage (height 1,730 mm) is included.
- Max. access height 2,800 mm.

Material	alu
Length retracted/extended (approx. mm)	3,660/4,780
Order no.	0055591

DIN

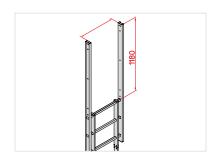
14094-1



Extendable access aid

 For use with skylights, shafts and pits.

Material	alu
Length (approx. mm)	2,150
Order no.	0053345



Straight exit

 In accordance with DIN 18799-1 for physical structures: Additional exit step (order no. 0054038 or 0054039) required.

Material	alu	alu
Туре	narrow	wide
Width (approx. mm)	560	700
Order no.	0053291	0053292

DIN 14094-1



Exit with step

- Exit with reduced gap width at the point of exit.
- For use according to DIN 18799-1,3 and DIN EN ISO 14122-4, a barrier must also be installed.

Material	alu	alu wide 700 150	
Туре	narrow		
Width (approx. mm)	560		
Step depth of exit step (approx. mm)	150		
Order no.	0055569	0053298	





Exit with handrail

- Guardrail on both sides with handrail, knee rail and toeboard.
- For use according to DIN 18799-1,3 and DIN EN ISO 14122-4, a barrier must also be installed.

Material	alu	alu
Туре	narrow	wide
Width (approx. mm)	560	700
Step depth of exit step (approx. mm)	150	150
Order no.	0054054	0054055





Wide exit with crossover

- Platform tread made of grooved aluminium, closed.
- Guardrails on both sides with handrail, knee rail and toeboard.

Material	alu	alu	alu
Length (approx. mm)	725	950	1,175
Clear platform length (approx. mm)	651	876	1,101
Order no.	0054056	0054057	0054058

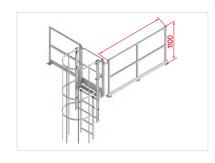


Wide exit with crossover R13

- Platform tread made of aluminium perforated plate R13.
- Guardrails on both sides with handrail, knee rail and toeboard.
- For use according to DIN 18799-1,3 and DIN EN ISO 14122-4, a barrier must also be installed.

Material		alu	alu	alu
Length (approx. mm)		725	950	1,175
Clear platform length (approx. mm)		651	876	1,101
Order no.		0055575	0055576	0055577
DIN	DIN	DIN		

INDIVIDUAL ELEMENTS - ACCESSORIES FOR EXITS



Guardrail for exit

- For securing the exit and entry point according to DIN 18799-3 and ISO 14122-4.
- For standard-compliant use according to DIN 18799-3, the 2,000 mm guardrail (order no. 0055534) must be used in the exit direction.
- Both lengths are possible for mounting laterally to the exit.
- Note: The guardrail can be combined with all exits except straight exit (order no. 0053291/0053292).

Material	alu	alu
Length (approx. mm)	1,090	2,000
Height (approx. mm)	1,100	1,100
Order no.	0055533	0055534

DIN 18799-3 ISO 14122-4



Barrier with toeboard

- For protection against falling from vertical ladders.
- Self-closing barrier with handrail, knee rail and toeboard.
- With magnetic catch.
- Hinge connection possible on both sides.

Material	alu	alu
Туре	narrow	wide
Outer width (approx. mm)	632	772
Height (approx. mm)	1,090	1,090
Order no.	0054032	0054033

ISO 14122-4

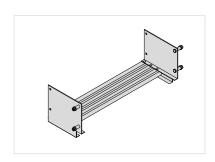


Barrier without toeboard

- For protection against falling from vertical ladders.
- Self-closing barrier with handrail and knee rail.
- With magnetic catch.
- Hinge connection possible on both sides.

Material	alu	alu
Туре	narrow	wide
Outer width (approx. mm)	632	772
Height (approx. mm)	618	618
Order no.	0055636	0055637

ISO 14122-4



Exit step

• Including fastening material.

Material	alu	alu
Туре	narrow	wide
Width (approx. mm)	560	700
Step depth of exit step (approx. mm)	150	150
Order no.	0054038	0054039

ISO 14122-4

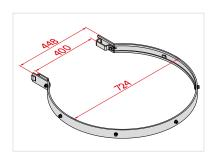
INDIVIDUAL ELEMENTS - SAFETY CAGE



Safety cage clamp 3/4

- Hammer head bolts for safety cage braces preassembled.
- Including fastening material.

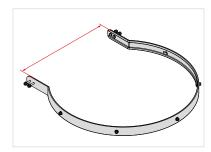
Material	alu
Order no.	0053981



Safety cage clamp

- Hammer head bolts for safety cage braces preassembled.
- Including fastening material.

Material	alu
Diameter (approx.mm)	724
Order no.	0051600



Safety cage clamp for exit

- Hammer head bolts for safety cage braces preassembled.
- Including fastening material.

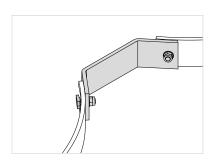
Material	alu	alu
For exit	narrow	wide
Exit width (approx. mm)	560	700
Order no.	0054051	0054050



Diagonal brace

- For the stabilisation of the safety cage.
- Including fastening material.
- Note: Diagonal brace is required once per ladder section for vertical ladders with safety cages.

Material	alu
Order no.	0053340



Connection for double clamp

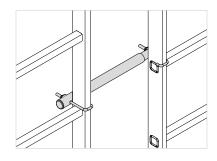
 For connecting two safety cage clamps 3/4.

Material	alu
Order no.	0053332

Total length of safety cage =

access height - height from the ground to the start of the safety cage + length of the exit (always 1,180 mm)

INDIVIDUAL ELEMENTS - SAFETY CAGE



Handrail for offset

- For safely grasping between stiles when changing between multi-section ladders.
- Prescribed for access to machinery systems in accordance with EN ISO 14122-4.

Material	alu
Adjustment range (approx. mm)	305–480
Order no.	0055196



Connector for safety cage braces

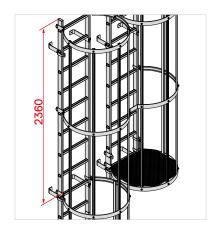
Material	alu
Order no.	0050255



Safety cage brace

Material	alu
Length (approx. mm)	3,190
Order no.	002272

AN OFFSET COMPRISES:



Description	Order no.	Quantity	Offset
Ladder section	div.	1	2,520 mm
Wall mounting	div.	4	
Safety cage clamp	0051600	1	
Safety cage clamp 3/4	0053981	2	
Diagonal brace	0053340	1	
Connection for double clamp	0053332	1	
Safety cage brace	002272	4	2,290 mm
Handrail for offset	0055196	1	
Fixed platform	0051630	1	

This parts list contains all components that are additionally required to offset a ladder section to the side.

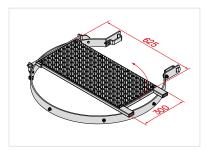
INDIVIDUAL ELEMENTS - INTERMEDIATE PLATFORMS



Fixed platform

- As a platform for offsets.
- Aluminium chequer plate tread.

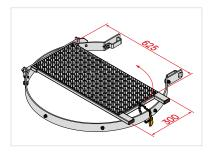
Material	alu
Order no.	0051630



Folding intermediate platform

 For use as a resting platform, standing platform, etc. if an offset is not possible for structural reasons.

Material	alu
Order no.	0051635



Folding intermediate platform, lockable

- For use as a resting platform, standing platform, etc. if an offset is not possible for structural reasons.
- Including padlock.
- Note: Not permitted for escape ladders in accordance with DIN 14094-1 and access to machines as stated by DIN 14122-4.

Material	alu
Order no.	0051762

INDIVIDUAL ELEMENTS - PLATFORMS



Platform

- Galvanised steel grating platform.
- Galvanised steel guardrail.
- Used as side entrances and exits.

Material	galvanised steel	galvanised steel	galvanised steel	galvanised steel
Length y (approx. mm)	800	1,000	800	1,000
Width x (approx.mm)	800	800	1,000	1,000
Mesh size (approx. mm)	30×30	30×30	30×30	30×30
Order no.	0055595	0055596	0055597	0055598





Extension platform

- Galvanised steel grating platform.
- Galvanised steel guardrail.
- Enables the flexible design of entry and transfer platforms.

Material	galvanised steel	galvanised steel	galvanised steel
Length y (approx. mm)	800	800	1,000
Width x (approx.mm)	500	800	500
Mesh size (approx. mm)	30×30	30×30	30×30
Order no.	0055599	0055600	0055601
	galvanised	galvanised	
Material	steel	steel	galvanised steel
	šteel	steel	šteel
Material Length y (approx. mm) Width x (approx. mm) Mesh size (approx. mm)	steel 1,000	steel 800	steel 1,000





Transition platform

- Galvanised steel grating platform.
- Galvanised steel guardrail.
- Enables the flexible design of entry and transfer platforms.

Material	galvanised steel	galvanised steel	galvanised steel	galvanised steel
Length y (approx. mm)	800	1,000	800	1,000
Width x (approx.mm)	800	800	1,000	1,000
Mesh size (approx. mm)	30×30	30×30	30×30	30×30
Order no.	0055605	0055606	0055607	0055608



INDIVIDUAL ELEMENTS FOR STEEL VERTICAL LADDERS

- 23 Individual elements Ladder sections and accessories
- 24 Individual elements Wall mountings
- 25 Individual elements Accesses
- 27 Individual elements Exits
- 28 Individual elements Accessories for exits
- 29 Individual elements Safety cage
- 31 Individual elements Intermediate platforms
- 32 Individual elements Platforms

INDIVIDUAL ELEMENTS - LADDER SECTIONS AND ACCESSORIES



Ladder section

- Welded stile-rung connections for high stability.
- Increased slip resistance of the rungs.

Material	galvanised steel	galvanised steel	galvanised steel
Number of rungs	2	4	5
Length (approx. mm)	560	1,120	1,400
Rung size (approx. mm)	30×30	30×30	30×30
Stile size (approx.mm)	60×25	60×25	60×25
Rung distance (approx. mm)	280	280	280
Outer width (approx. mm)	520	520	520
Inner width (approx. mm)	470	470	470
Order no.	20010202	20010204	20010205
Material	galvanised steel	galvanised steel	galvanised steel
Number of rungs	7	10	13
Length (approx. mm)	1,960	2,800	3,640
Rung size (approx. mm)	30×30	30×30	30×30
Stile size (approx. mm)	60×25	60×25	60×25
Rung distance (approx. mm)	280	280	280
Outer width (approx. mm)	520	520	520
Inner width (approx. mm)	470	470	470



Ladder connectors set

Order no.

For connecting two ladder sections.

Quantity	2 pieces		
Material	galvanised steel		
Length (approx. mm)	240		
Width (approx. mm)	54		
Depth (approx. mm)	19		
Order no.	20010102		

20010207

20010210

20010213

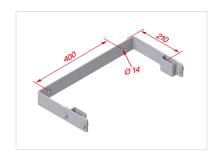


Adjustable floor bracket

- For fastening ladder parts on the floor.
- Infinitely adjustable.
- Including fastening material for ladder assembly. Without screws for ground attachment.

Material	galvanised steel
Adjustment range (approx. mm)	250
Order no.	20010101

INDIVIDUAL ELEMENTS - WALL MOUNTINGS



U-shaped wall bracket

- For fastening ladder parts on the wall.
- Without screws for wall attachment.

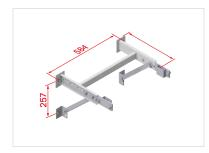
Material	galvanised steel
Size (approx. mm)	210
For stile size (approx. mm)	60×25
Order no.	20010125



Adjustable U-shaped wall bracket

- For fastening ladder parts on the wall.
- Without screws for wall attachment.

Material	galvanised steel	galvanised steel	galvanised steel
Adjustment range (approx. mm)	175–215	215-290	290-410
For stile size (approx. mm)	60×25	60×25	60×25
Order no.	20010126	20010127	20010128



Adjustable wall bracket

- For fastening ladder parts on the wall.
- Without screws for wall attachment.

Material	galvanised steel	galvanised steel
Adjustment range (approx. mm)	400-600	600-800
For stile size (approx. mm)	60×25	60×25
Order no.	20010104	20010105



Clamp

- For securing the ladder parts on wall brackets.
- Including fastening material.

Material	galvanised steel
Order no.	0055584



Clamp

- For securing the ladder parts on safety cage clamps or wall mountings.
- Note: For steel vertical ladders, clamp 0055584 must be used for wall mountings.
- Including screw and nut.

Material	steel
Order no.	0053946

Note: The distance between the individual fastening points must not exceed 2,000 mm. The fasteners should preferably be attached below the rung (max. 1,960 mm).

INDIVIDUAL ELEMENTS - ACCESSES



Access barrier, lockable

- Secures vertical ladders against use by unauthorised persons.
- Hinge connection possible on both sides.
- Including padlock.

Material	alu	
Length (approx.mm)	1,710	
Order no.	20010309	

DIN 18799-1



Access barrier with cover, lockable

- Secures vertical ladders against use by unauthorised persons.
- Hinge connection possible on both sides.
- Including padlock.

Material	alu
Length (approx. mm)	1,900
Order no.	20010310

DIN 18799-1



Access barrier with cover, lockable

- Secures vertical ladders against use by unauthorised persons.
- Simple unlocking system. When descending, the door opens by pressing a pedal.
- Including cylinder mortise lock and three keys.
- Legal warranty.

Material	galvanised steel	galvanised steel
Hinge connection	right	left
Order no.	20010315	20010316

DIN ISO 18799-3 14122-4



Access barrier

- Secures vertical ladders against use by unauthorised persons.
- Hinge connection possible on both sides.
- Including padlock.

Material	alu
Length (approx. mm)	1,117
Order no.	20010311

DIN 18799-1

INDIVIDUAL ELEMENTS - ACCESSES



Access, retractable with rope operation

- Ladder section can be released with the aid of a rope-pull from top and bottom.
- For climbing heights from 4.80 m.
- Max. access height 2,800 mm.

Material		alu
Order no.		20010308
DIN 18799-3	ISO 14122-4	



Emergency ladder

- Access protection with automatic release when stepping on the top rung.
- For climbing heights from 4.80 m.
- Max. access height 2,800 mm.

Material	alu
Order no.	20010307
DIN	
DIN 14094-1	



Extendable access aid

- For use with skylights, shafts and pits.
- For safe standing, we recommend the folding intermediate platform (order no. 20010122).

Material	alu	
Length (approx. mm)	2,200	
Order no.	20010312	



Straight exit

- In accordance with DIN 18799-1 for physical structures: Additional exit step (order no. 20010301 or 20010314) required.
- For use according to DIN 18799-1,3 and DIN EN ISO 14122-4, a barrier must also be installed.

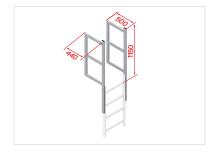
Material		galvanised steel		
Width (approx. mm)		570		
Overhang above top rung (approx. mm)		1,150		
Order no.		20010305		
DIN 18799-1	DIN 18799-3	DIN 14094-1	ISO 14122-4	



Angled exit

- For safe and easy entry and exit.
- In accordance with DIN 18799-1 for physical structures: Additional exit step (order no. 20010301 or 20010314) required.
- For use according to DIN 18799-1,3 and DIN EN ISO 14122-4, a barrier must also be installed.

Material		galv	anised s	steel
Width (approx.	. mm)	570		
Total length. approx. mm)	/height	1,57	5	
Overhang al		1,150)	
Order no.		200	10306	
DIN	DIN		DIN	ISO



Stile extension with guardrail attachment

- For safe and easy entry and exit.
- In accordance with DIN 18799-1 for physical structures: Additional exit step (order no. 20010301 or 20010314) required.
- For use according to DIN 18799-1,3 and DIN EN ISO 14122-4, a barrier must also be installed.

Material Width (approx. mm)		galvanised steel		
		570		
Total length (approx. mm)	l	1,575		
Overhang above top rung (approx. mm)		1,150		
Order no.		20010313		



Exit with crossover

- Platform tread made of steel grating.
- Guardrails on both sides with handrail, knee rail and toeboard.
- For use according to DIN 18799-1,3 and DIN EN ISO 14122-4, a barrier must also be installed.

Material	galvanised steel	galvanised steel	galvanised steel
Length/depth (approx. mm)	800	1,000	1,200
Clear platform length (approx. mm)	680	880	1,080
Order no.	20010302	20010303	20010304

DIN DIN DIN ISO 14122-4



INDIVIDUAL ELEMENTS - ACCESSORIES FOR EXITS



Guardrail for exit

- For securing the exit and entry point according to DIN 18799-3 and ISO 14122-4.
- For standard-compliant use according to DIN 18799-3, the 2,000 mm guardrail (order no. 20010114) must be used in the exit direction.
- Both lengths are possible for mounting laterally to the exit.

Material	galvanised steel	galvanised steel
Length (approx. mm)	1,090	2,000
Height (approx. mm)	1,100	1,100
Order no.	20010113	20010114

14122-4

18799-3



Barrier with toeboard

- For protection against falling from vertical ladders.
- Self-closing barrier with handrail, knee rail and toeboard.
- Hinge connection possible on both sides.

Material	galvanised steel	
Outer width (approx. mm)	390	
Height (approx. mm)	1.090	
Order no.	20010117	



Barrier without toeboard

- For protection against falling from vertical ladders.
- Self-closing barrier with handrail and knee rail.
- Hinge connection possible on both sides.

Material	galvanised steel		
Outer width (approx. mm)	390		
Height (approx. mm)	600		
Order no.	20010118		



Exit step

- Step surface made of perforated steel.
- Including fastening material.

Material	galvanised steel	galvanised steel
Width (approx.mm)	512	512
Step depth of exit step (approx. mm)	150	250
Order no.	20010301	20010314



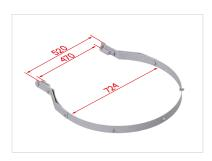
INDIVIDUAL ELEMENTS - SAFETY CAGE



Safety cage clamp 3/4

• Including fastening material.

Material	galvanised steel	
Order no.	20010107	



Safety cage clamp

Including fastening material.

Material	galvanised steel	
Diameter (approx. mm)	724	
Order no.	20010108	



Pair of diagonal braces

- For the stabilisation of the safety cage.
- Including fastening material.
- Note: Diagonal brace is required once per ladder section for vertical ladders with safety cages.

Material	galvanised steel	
Order no.	20010109	



Connection for double clamp

 For connecting two safety cage clamps 3/4.

Material	galvanised steel	
Order no.	20001767	

INDIVIDUAL ELEMENTS - SAFETY CAGE



Handrail for offset

- For safely grasping between stiles when changing between multi-section ladders.
- Prescribed for access to machinery systems in accordance with EN ISO 14122-4.

Material	alu
Adjustment range (approx. mm)	140
Order no.	20010120



Safety cage brace

Material	galvanised steel	galvanised steel	galvanised steel
Length (approx. mm)	2,850	1,450	750
Order no	20010121	20010123	20010124

AN OFFSET COMPRISES:



Description	Order no.	Quantity	Offset
Ladder section	div.	1	2,520 mm
Wall mounting	div.	4	
Safety cage clamp	20010108	1	
Safety cage clamp 3/4	20010107	2	
Diagonal brace	20010109	1	
Connection for double clamp	20001767	1	
Safety cage brace	div.	4	2,290 mm
Handrail for offset	20010120	1	
Fixed platform	20010112	1	

This parts list contains all components that are additionally required to offset a ladder section to the side.

INDIVIDUAL ELEMENTS - INTERMEDIATE PLATFORMS



Fixed platform

- As a platform for offsets.
- Cover made of perforated steel.

Material	galvanised steel
Order no.	20010112





Folding intermediate platform

- For use as a resting platform, standing platform, etc. if an offset is not possible for structural reasons.
- Cover made of perforated duett bead plate.
- Simple opening with with rope operation.
- Note: For multi-section vertical ladder systems, an additional pair of diagonal braces (order no. 20010109) must be fitted for each folding intermediate platform from the second ladder section onwards.

Material	alu/steel
Order no.	20010122

INDIVIDUAL ELEMENTS - PLATFORMS



Platform

- Galvanised steel grating platform.
- Galvanised steel guardrail.
- Used as side entrances and exits.

Material	galvanised steel	galvanised steel	galvanised steel	galvanised steel
Length y (approx. mm)	800	1,000	800	1,000
Width x (approx. mm)	800	800	1,000	1,000
Mesh size (approx. mm)	30×30	30×30	30×30	30×30
Order no.	0055595	0055596	0055597	0055598





Extension platform

- Galvanised steel grating platform.
- Galvanised steel guardrail.
- Enables the flexible design of entry and transfer platforms.

Material	galvanised steel	galvanised steel	galvanised steel
Length y (approx. mm)	800	800	1,000
Width x (approx. mm)	500	800	500
Mesh size (approx. mm)	30×30	30×30	30×30
Order no.	0055599	0055600	0055601
Material	galvanised steel	galvanised steel	galvanised steel
Length y (approx. mm)	1,000	800	1,000
Width x (approx. mm)	800	1,000	1,000
Mesh size (approx. mm)	30×30	30×30	30×30
Order no.	0055602	0055603	0055604





Transition platform

- Galvanised steel grating platform.
- Galvanised steel guardrail.
- Enables the flexible design of entry and transfer platforms.

Material	galvanised steel	galvanised steel	galvanised steel	galvanised steel
Length y (approx. mm)	800	1,000	800	1,000
Width x (approx. mm)	800	800	1,000	1,000
Mesh size (approx. mm)	30×30	30×30	30×30	30×30
Order no.	0055605	0055606	0055607	0055608







Fall arrest rail

- Rail profile with connector, no attachment hardware: 50 x 30 mm.
- For retrofitting to existing ladders that do not have a fall arrest system.
- Recommended distance between brackets: max. 1,200 mm.

Length (approx. mm)	560	1,120	1,400
Material	steel	steel	steel
Weight (approx. kg)	1.2	2.3	2.9
Order no.	0055472	0055473	0055474
Length (approx. mm)	1,960	2,800	3,640
Length (approx. mm) Material	1,960 steel	2,800 steel	3,640 steel



Fall arrest rail connector

 For connecting individual ladders or rail segments.

Size (approx. mm)	60x30
Material	steel
Colour	silver
Weight (approx. kg)	0.6
Order no.	0055483



Mounting bracket

- Bracket for mounting the fall arrest rail to existing ladder systems.
- For 30 x 30 mm rungs.

Material	steel
Weight (approx. kg)	0.2
Order no.	0055478



Rest platform, foldable

- For attachment to the fall arrest rail.
- Should be installed every 10 metres.

Material	steel
Weight (approx. kg)	4.6
Order no.	0055479



End stop

- Can be installed at both the top and bottom.
- Prevents the fall arrest device from being inserted incorrectly and from accidentally falling out of the fall arrest rail.

Material	steel
Colour	silver
Weight (approx. kg)	0.4
Order no.	0055481



End stop, rigid

 Prevents the fall arrest device from being removed from the guide rail.

Material	steel
Colour	silver
Weight (approx. kg)	0.3
Order no.	0055480



Stile extension

- For safely exiting the ladder and stepping onto a flat roof.
- No end stop required.
- Exit can be swivelled by 180°.
- The top edge of the roof exit must be at least 1,000 mm above the top edge of the landing.
- The stile reinforcement must extend downwards through at least two mounting brackets.

Material	steel
Weight (approx. kg)	14.2
Order no.	0055482



Anchor point

- Single anchor point for fall arrest.
- For fixed installation (fastening point Ø 16 mm).
- Note: Hanging with a rope or other components is not permitted.

Material	steel, powder-coated
Max. number of users	3
Weight (approx. kg)	0,6
Order no.	0055487



Fall arrest slider

- With two redundant fall-arrest systems and speed-dependent fall-arrest function.
- Additional lever allows the slide to be used in lean-back mode when climbing, which reduces the injury caused by a fall.
- For use in conjunction with the fall arrest ring.

Material	alu/steel
Max. number of users	1
Weight (approx. kg)	1.1
Order no.	0055485

Note: For rescue purposes, a second fall arrest slider and PPE kit must be available close to the location.




Removable fall arrest slider

- Can be attached to and removed from any part of a C-profile.
- The dual safety mechanism prevents it from being attached incorrectly and from opening under load.
- Indicator to show device is securely engaged.
- Suitable for both lean-back and pull modes.

alu/steel
1
150
45-30
1.6
0055486

Note: For rescue purposes, a second fall arrest slider and PPE kit must be available close to the location.



PPF kit

- State-of-the-art harness featuring click buckles, ergonomic padding, side D-rings and an attachment ring for fall protection.
- Shock absorber with tear-away mechanism that can reduce the fall-arrest force to 6 kN for loads of up to 140 kg, thereby staying within limits.
- Incl. practical transport bag.

Size	M / XXL
Weight (approx. kg)	7.1
Order no.	0055484

Note: For rescue purposes, a second fall arrest slider and PPE kit must be available close to the location.

Components:

- IGNITE PROTON WIND STEEL (G-1132-WS-ST-M/XXL)
- SKYSAFE PRO FLEX Y (L-0559-1,8)
- ERGOGRIP SK16 (L-0204-1,5)
- ROPE BAG (ACS-0009-3)

NOW ALSO AVAILABLE IN YOUR COLOUR

We also offer our vertical ladders powder-coated in your RAL colour. Please contact our HYMER sales team, indicating your configuration number, RAL colour and surface!

HYMER-ACESS TECHNOLOGY



LADDERS AND STEPS

- Leaning and hookable ladders
- Extension and rope-operated extension ladders
- Step ladders
- Multipurpose ladders
- Platform ladders and stockers' ladders
- Products for special applications
- Steps and working platforms



MOBILE TOWERS

- Mobile towers with stairway
- Different platform sizes
- Optionally with mobile cross-beams / stabilisers



STAIRS, PLATFORMS AND MAINTENANCE PLATFORMS

- HYMER configurations
- Special designs
- Online-configurator: hymer-configurator.com



VERTICAL LADDERS

- Ladder for building maintenance
- Excape ladder / fire escape / escape route
- Maintenance ladder for machine systems
- Online-configurator: hymer-configurator.com

BASED IN THE ALLGÄU, LOCATIONS THROUGHOUT EUROPE.

60 years of excellent quality made in Germany.

Under the leadership of our founding family since day one, we are

question and re-define the accepted standards. This is how we

39



Hymer-Leichtmetallbau GmbH & Co. KG

Käferhofen 10 | 88239 Wangen | Germany Telephone +49 75 22 700-702 technical-sales@hymer-alu.de | hymer-access.com

hymer-access.com

You can also download all brochures from our website:



Written information on the products and images thereof may differ from the actual design in individual cases. Errors, price changes and design modifications are also reserved.

Version: 10/2024